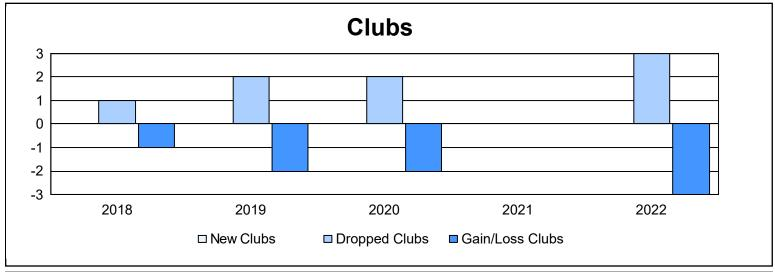
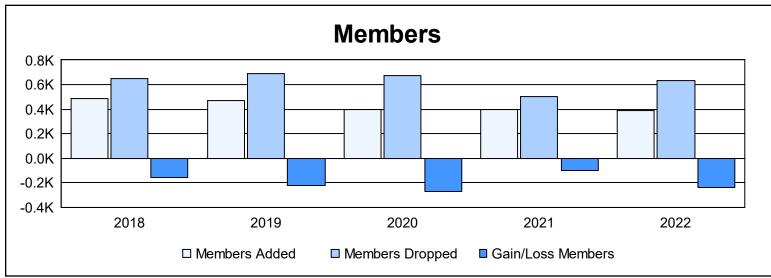
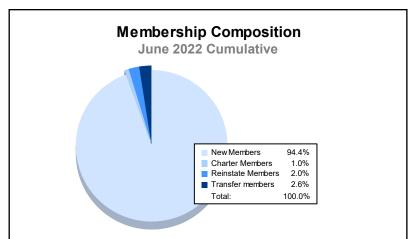
District 336 A

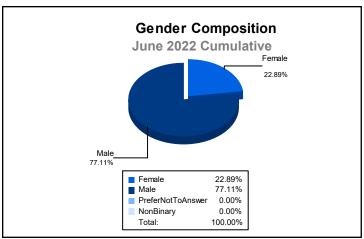
As of June 2022 Cumulative

Year	New Clubs	Dropped Clubs	Gain/ Loss Clubs	New Members	Charter Members	Reinstate Members	Transfer Members	Total Member Added	Total Members Dropped	Gain/ Loss Members
2017-2018	0	1	-1	475	0	8	4	487	645	-158
2018-2019	0	2	-2	436	0	10	24	470	690	-220
2019-2020	0	2	-2	372	1	10	16	399	674	-275
2020-2021	0	0	0	380	0	11	4	395	499	-104
2021-2022	0	3	-3	370	4	8	10	392	629	-237
Average	0	2	-2	407	1	9	12	429	627	-199









MBR0065 Page 2 of 2 6/8/2023 7:57:10AM